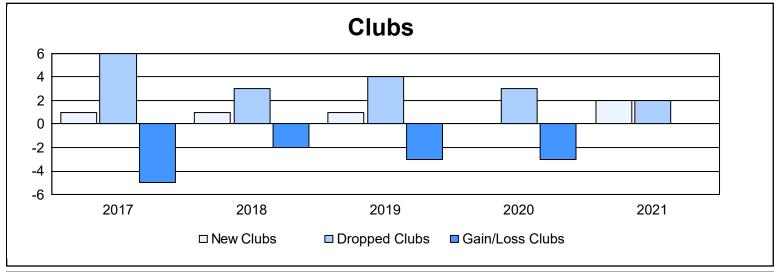
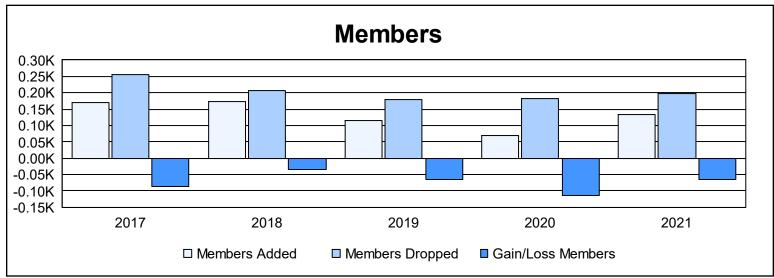
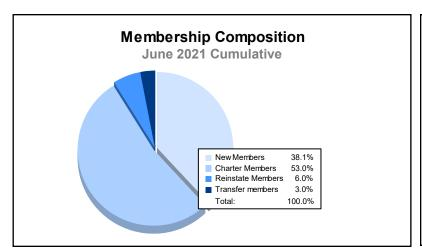
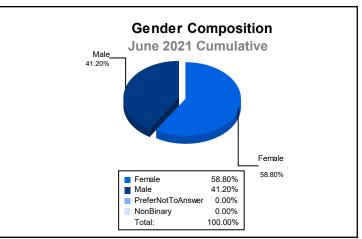
DISTRICT LC 1 As of June 2021 Cumulative

Year	New Clubs	Dropped Clubs	Gain/ Loss Clubs	New Members	Charter Members	Reinstate Members	Transfer Members	Total Member Added	Total Members Dropped	Gain/ Loss Members
2016-2017	1	6	-5	106	52	2	10	170	257	-87
2017-2018	1	3	-2	133	30	2	8	173	206	-33
2018-2019	1	4	-3	81	24	5	5	115	180	-65
2019-2020	0	3	-3	43	9	6	12	70	183	-113
2020-2021	2	2	0	51	71	8	4	134	198	-64
Average	1	4	-3	83	37	5	8	132	205	-72









MBR0065 Page 2 of 2 5/10/2022 2:54:08AM